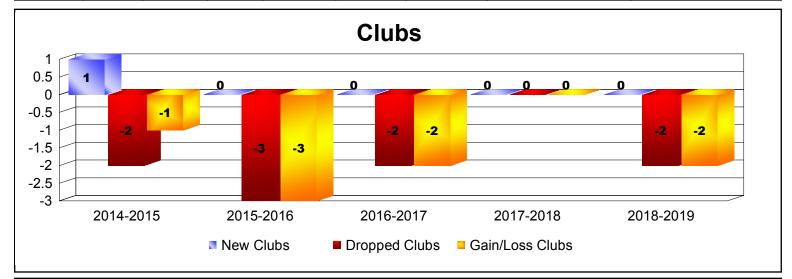
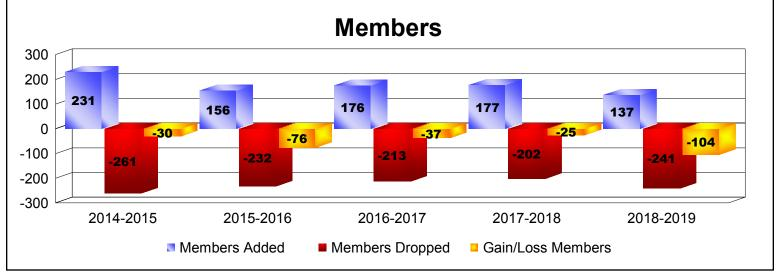
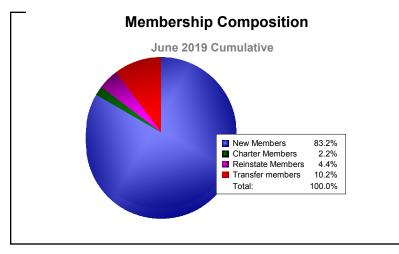
District 202 L

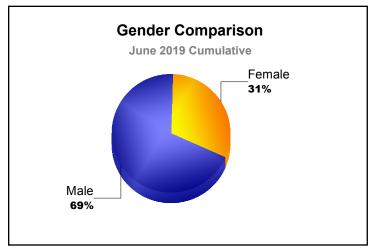
As of June 2019 Cumulative

Year	New Clubs	Dropped Clubs	Gain/ Loss Clubs	New Members	Charter Members	Reinstate Members	Transfer Members	Total Member Added	Total Members Dropped	Gain/ Loss Members
2014-2015	1	-2	-1	173	34	1	23	231	-261	-30
2015-2016	0	-3	-3	129	1	1	25	156	-232	-76
2016-2017	0	-2	-2	145	4	6	21	176	-213	-37
2017-2018	0	0	0	145	5	3	24	177	-202	-25
2018-2019	0	-2	-2	114	3	6	14	137	-241	-104
Average	0	-2	-2	141	9	3	21	175	-230	-54









MBR0065 Page 1 of 1 10/3/2019 3:09:36PM